EVAPCO, INC.

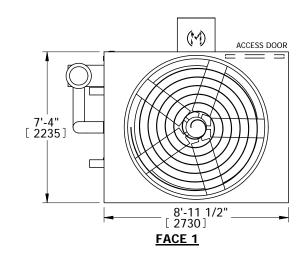


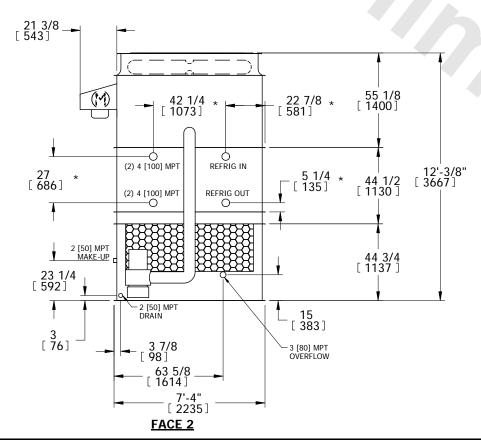
UNIT SCALE DWG. # REV. DATE SERIAL # SCALE N.T.S CC2240908-DRC-ST 5/11/2024

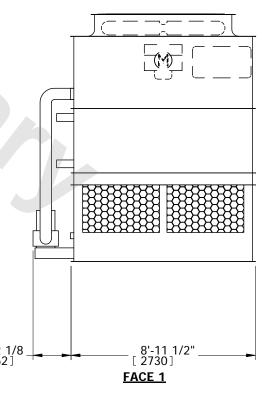
NOTES:

- 1. (M)- FAN MOTOR LOCATION
- 2. HÉAVIEST SECTION IS PLENUM/CASING SECTION
- 3. MPT DENOTES MALE PIPE THREAD FPT DENOTES FEMALE PIPE THREAD BFW DENOTES BEVELED FOR WELDING
- 4. +UNIT WEIGHT DOES NOT INCLUDE ACCESSORIES (SEE ACCESSORY DRAWINGS)
- 5. MAKE-UP WATER PRESSURE 20 psi MIN [137 kPa], 50 psi MAX [344 kPa]
- 6. *-APPROXIMATE DIMENSIONS DO NOT USE FOR PRE-FABRICATION OF CONNECTING PIPING
- 7. MAKE-UP IS LOCATED 4 3/4" FROM CONNECTION END.

FACE 2
PLAN VIEW







SHIPPING WEIGHT

8700 lbs+ [3945] kg+

OPERATING WEIGHT

10380 lbs+ [4710] kg+

HEAVIEST SECTION WEIGHT

7100 lbs+ [3220] kg+

NO. OF SHIPPING SECTIONS

2