UNIT CLOSED CIRCUIT COOLER		COOLER
MODEL #	ATW 112-3J	SCALE NTS

EVAPCO, INC. Evapco

DWG. # WB32M1406-DRC-ST REV. SERIAL # DATE 5/16/2024

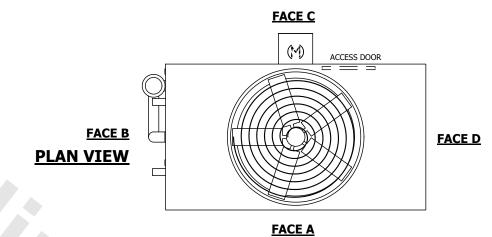
DRAWN BY: SLR

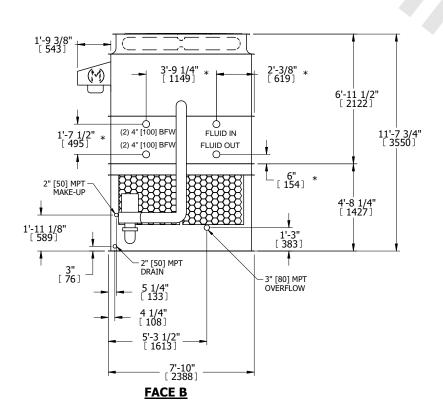
## NOTES:

**SHIPPING** 

WEIGHT

- 1. (M)- FAN MOTOR LOCATION
- 2. HEAVIEST SECTION IS UPPER SECTION
- 3. MPT DENOTES MALE PIPE THREAD
  FPT DENOTES FEMALE PIPE THREAD
  BFW DENOTES BEVELED FOR WELDING
  GVD DENOTES GROOVED
  FLG DENOTES FLANGE
  PE DENOTES PLAIN END
- 4. +UNIT WEIGHT DOES NOT INCLUDE ACCESSORIES (SEE ACCESSORY DRAWINGS)
- 5. MAKE-UP WATER PRESSURE 20 psi MIN [137 kPa], 50 psi MAX [344 kPa]
- 6. \*-APPROXIMATE DIMENSIONS DO NOT USE FOR PRE-FABRICATION OF CONNECTING PIPING
- 7. 3/4" [19mm] DIA. MOUNTING HOLES. REFER TO RECOMMENDED STEEL SUPPORT DRAWING.
- 8. DIMENSIONS LISTED AS FOLLOWS: ENGLISH FT-IN METRIC [mm]



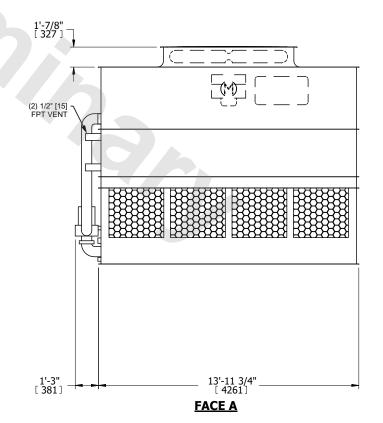


**OPERATING** 

WEIGHT

17540 lbs+ [7960] kg+

11150 lbs+ [5060] kg+



9160 lbs+ [4155] kg+

HEAVIEST SECTION

WEIGHT

NO. OF SHIPPING SECTIONS