UNIT COOLING TOWER				
MODEL #	AT 110-2l12	SCALE NTS		

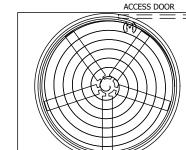
EVAPCO, INC. Evapeo

WG. #	T3TM1224-DRD-ST	REV.	-
ERIAL #		DATE	5/6/2024

## NOTES:

- 1. (M)- FAN MOTOR LOCATION
- 2. HÉAVIEST SECTION IS UPPER SECTION
- 3. MPT DENOTES MALE PIPE THREAD
  FPT DENOTES FEMALE PIPE THREAD
  BFW DENOTES BEVELED FOR WELDING
  GVD DENOTES GROOVED
  FLG DENOTES FLANGE
- 4. +UNIT WEIGHT DOES NOT INCLUDE ACCESSORIES (SEE ACCESSORY DRAWINGS)
- 5. MAKE-UP WATER PRESSURE 20 psi MIN [137 kPa], 50 psi MAX [344 kPa]
- 6. 3/4" [19MM] DIA. MOUNTING HOLES. REFER TO RECOMENDED STEEL SUPPORT DRAWING.
- 7. DIMENSIONS LISTED AS FOLLOWS: ENGLISH FT-IN [METRIC] [mm]

## FACE C

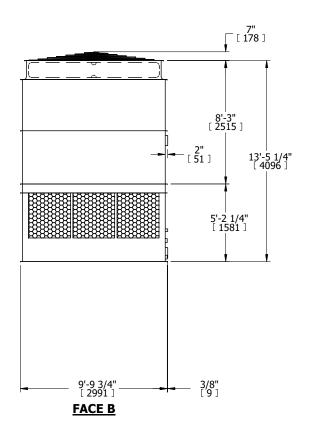


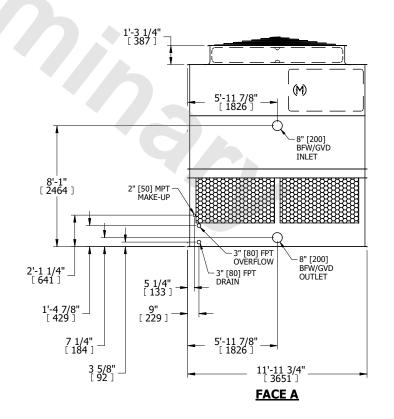
**FACE B** 

**PLAN VIEW** 

**FACE D** 

**FACE A** 





SHIPPING WEIGHT 6620 lbs+ [3005] kg+ OPERATING WEIGHT

11580 lbs+ [5255] kg+

HEAVIEST SECTION WEIGHT

4200 lbs+ [1910] kg+

NO. OF SHIPPING SECTIONS

DRAWN BY: JLG