UNIT	CLOSED CIRCUIT COOLER	
MODEL #	ATW 96-6L	SCALE NTS


EVAPCO, INC. Evapco

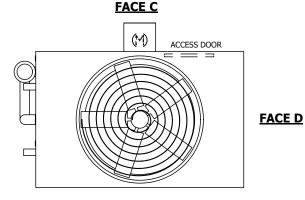


DWG. # REV. WB32M1212-DRC-ST DATE 5/16/2024 SERIAL #

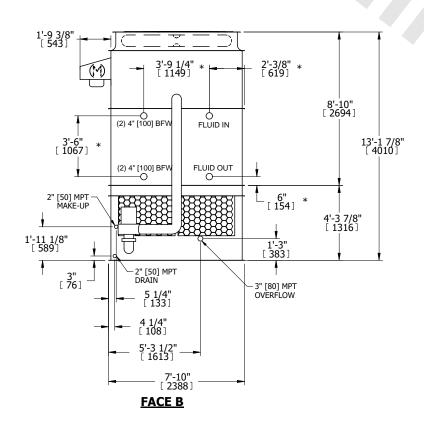
NOTES:

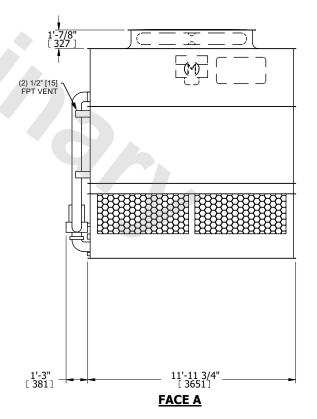
- 1. (M)- FAN MOTOR LOCATION
- 2. HÉAVIEST SECTION IS UPPER SECTION
- 3. MPT DENOTES MALE PIPE THREAD FPT DENOTES FEMALE PIPE THREAD BFW DENOTES BEVELED FOR WELDING **GVD DENOTES GROOVED** FLG DENOTES FLANGE PE DENOTES PLAIN END
- 4. +UNIT WEIGHT DOES NOT INCLUDE ACCESSORIES (SEE ACCESSORY DRAWINGS)
- 5. MAKE-UP WATER PRESSURE 20 psi MIN [137 kPa], 50 psi MAX [344 kPa]
- 6. *-APPROXIMATE DIMENSIONS DO NOT USE FOR PRE-FABRICATION OF CONNECTING
- 7. 3/4" [19mm] DIA. MOUNTING HOLES. REFER TO RECOMMENDED STEEL SUPPORT DRAWING.
- 8. DIMENSIONS LISTED AS FOLLOWS: **ENGLISH FT-IN** METRIC [mm]





FACE A





13010 lbs+ [5905] kg+

SHIPPING OPERATING HEAVIEST SECTION 14800 lbs+ [6715] kg+ 22020 lbs+ [9990] kg+ WEIGHT WEIGHT WEIGHT

NO. OF SHIPPING SECTIONS

DRAWN BY: SLR