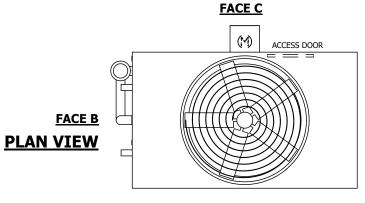
UNIT	CLOSED CIRCUIT COOLER	
MODEL #	ATWB 9-7M14	SCALE NTS

EVAPCO, INC. Evapco

DWG. # WB3091414-DRC-ST REV. SERIAL # DATE 5/19/2024

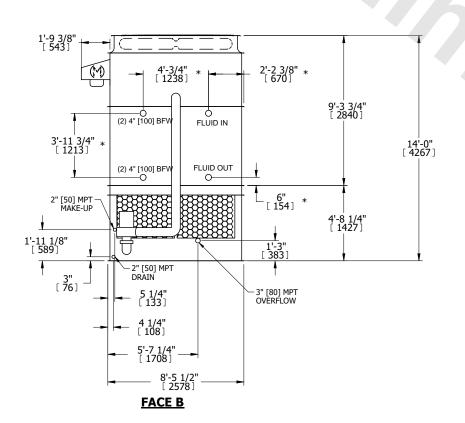
## NOTES:

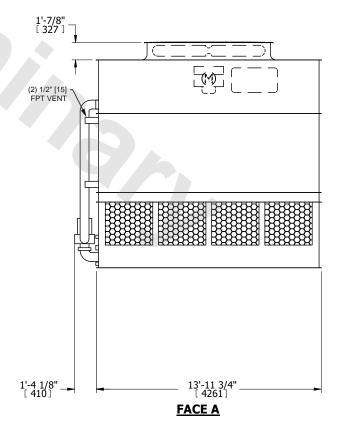
- 1. (M)- FAN MOTOR LOCATION
- 2. HÉAVIEST SECTION IS UPPER SECTION
- 3. MPT DENOTES MALE PIPE THREAD
  FPT DENOTES FEMALE PIPE THREAD
  BFW DENOTES BEVELED FOR WELDING
  GVD DENOTES GROOVED
  FLG DENOTES FLANGE
  PE DENOTES PLAIN END
- 4. +UNIT WEIGHT DOES NOT INCLUDE ACCESSORIES (SEE ACCESSORY DRAWINGS)
- 5. MAKE-UP WATER PRESSURE 20 psi MIN [137 kPa], 50 psi MAX [344 kPa]
- 6. \*-APPROXIMATE DIMENSIONS DO NOT USE FOR PRE-FABRICATION OF CONNECTING PIPING
- 7. 3/4" [19mm] DIA. MOUNTING HOLES. REFER TO RECOMMENDED STEEL SUPPORT DRAWING.
- 8. DIMENSIONS LISTED AS FOLLOWS: ENGLISH FT-IN METRIC [mm]



**FACE D** 

**FACE A** 





SHIPPING WEIGHT 19330 lbs+ [8770] kg+ OPERATING WEIGHT

28270 lbs+ [12825] kg+

HEAVIEST SECTION WEIGHT

17320 lbs+ [7860] kg+

NO. OF SHIPPING SECTIONS

DRAWN BY: