UNIT CLOSED CIRCUIT COOLER

MODEL # ATWB 9-7M14-Z SCALE NTS

EVAPCO, INC. evapco

WB3091414-DRC-SF

SERIAL #

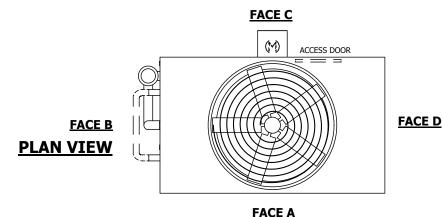
DWG. #

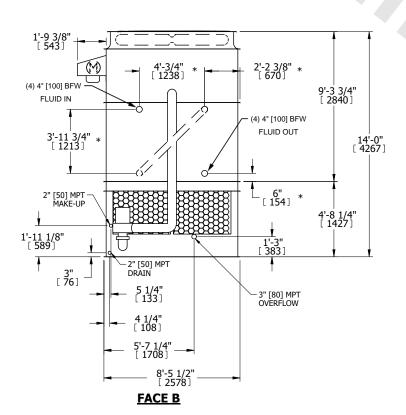
DATE 5/7/2024

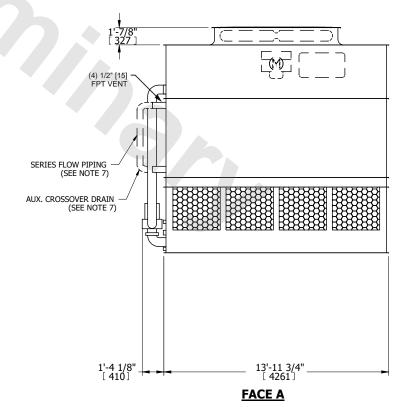
REV.

NOTES:

- 1. (M)- FAN MOTOR LOCATION
- 2. HEAVIEST SECTION IS UPPER SECTION
- 3. MPT DENOTES MALE PIPE THREAD FPT DENOTES FEMALE PIPE THREAD BFW DENOTES BEVELED FOR WELDING GVD DENOTES GROOVED FLG DENOTES FLANGE PE DENOTES PLAIN END
- 4. +UNIT WEIGHT DOES NOT INCLUDE ACCESSORIES (SEE ACCESSORY DRAWINGS)
- 5. MAKE-UP WATER PRESSURE 20 psi MIN [137 kPa], 50 psi MAX [344 kPa]
- 6. *-APPROXIMATE DIMENSIONS DO NOT USE FOR PRE-FABRICATION OF CONNECTING PIPING
- SERIES FLOW PIPING AND AUX. CROSSOVER DRAIN BY OTHERS.
- 8. 3/4" [19MM] DIA. MOUNTING HOLES. REFER TO RECOMMENDED STEEL SUPPORT DRAWING.
- 9. DIMENSIONS LISTED AS FOLLOWS: ENGLISH FT-IN METRIC [mm]







SHIPPING WEIGHT 19330 lbs+ [8770] kg+ OPERATING WEIGHT

28270 lbs+ [12825] kg+

HEAVIEST SECTION WEIGHT

17320 lbs+ [7860] kg+

NO. OF SHIPPING SECTIONS

DRAWN BY: JLG