UNIT	COOLING TOWER			
MODEL #	AT 110-4N12	SCALE NTS		

EVAPCO, INC. Evapeo

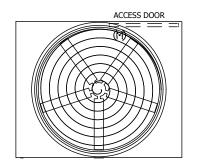
DWG. #	T3TM1248-DRD-ST	REV.	-
SERIAL #		DATE	5/5/2024

NOTES:

- 1. (M)- FAN MOTOR LOCATION
- 2. HÉAVIEST SECTION IS UPPER SECTION
- 3. MPT DENOTES MALE PIPE THREAD
 FPT DENOTES FEMALE PIPE THREAD
 BFW DENOTES BEVELED FOR WELDING
 GVD DENOTES GROOVED
 FLG DENOTES FLANGE
- 4. +UNIT WEIGHT DOES NOT INCLUDE ACCESSORIES (SEE ACCESSORY DRAWINGS)
- 5. MAKE-UP WATER PRESSURE 20 psi MIN [137 kPa], 50 psi MAX [344 kPa]
- 6. 3/4" [19MM] DIA. MOUNTING HOLES. REFER TO RECOMENDED STEEL SUPPORT DRAWING.
- 7. DIMENSIONS LISTED AS FOLLOWS: ENGLISH FT-IN [METRIC] [mm]

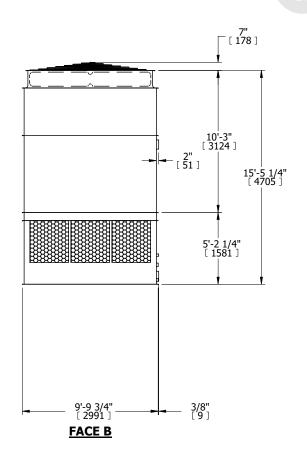
FACE C

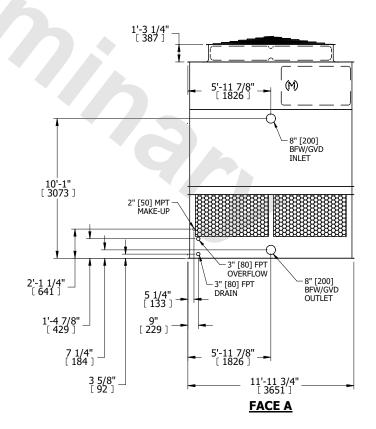
FACE B
PLAN VIEW



FACE D

FACE A





SHIPPING WEIGHT 8040 lbs+ [3650] kg+ OPERATING WEIGHT 13000 lbs+ [5900] kg+ HEAVIEST SECTION WEIGHT 5620 lbs+ [2550] kg+ NO. OF SHIPPING SECTIONS 2 DRAWN BY: JLG