UNIT	COOLING TOWER		
MODEL #	AT 110-4N18	SCALE NTS	

EVAPCO, INC. Evapeo

)WG. #	T3TM1848-DRD-ST	REV
ERIAL #		DATE 5/5/2024

FACE D

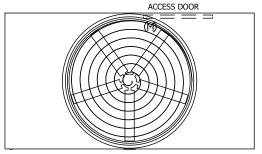
DRAWN BY: KDS

NOTES:

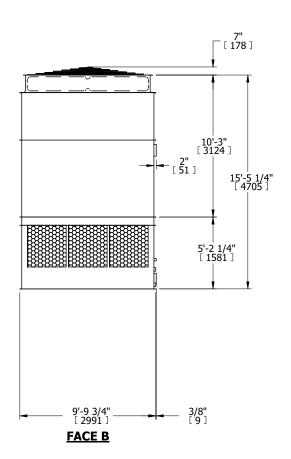
- 1. (M)- FAN MOTOR LOCATION
- 2. HEAVIEST SECTION IS UPPER SECTION
- 3. MPT DENOTES MALE PIPE THREAD FPT DENOTES FEMALE PIPE THREAD BFW DENOTES BEVELED FOR WELDING GVD DENOTES GROOVED FLG DENOTES FLANGE
- 4. +UNIT WEIGHT DOES NOT INCLUDE ACCESSORIES (SEE ACCESSORY DRAWINGS)
- 5. MAKE-UP WATER PRESSURE 20 psi MIN [137 kPa], 50 psi MAX [344 kPa]
- 6. 3/4" [19MM] DIA. MOUNTING HOLES. REFER TO RECOMMENDED STEEL SUPPORT DRAWING
- 7. DIMENSIONS LISTED AS FOLLOWS: ENGLISH FT-IN [METRIC] [mm]

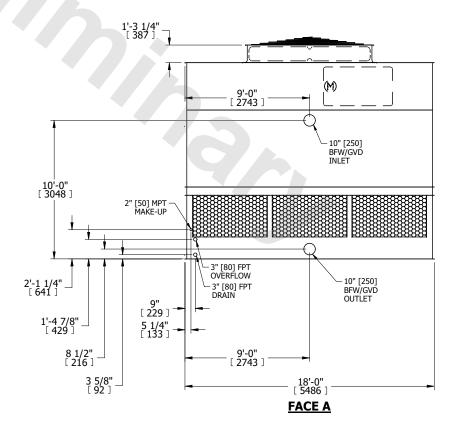
FACE C

FACE B
PLAN VIEW



FACE A





 SHIPPING WEIGHT
 11030 lbs+ [5005] kg+
 OPERATING WEIGHT
 18630 lbs+ [8455] kg+
 HEAVIEST SECTION WEIGHT
 7480 lbs+ [3395] kg+
 NO. OF SHIPPING SECTIONS WEIGHT