UNIT **CLOSED CIRCUIT COOLER** MODEL # LSWE 8P-7P18 NTS

EVAPCO, INC. Evapeo

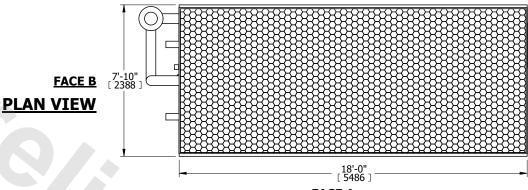
DWG. # REV. WLEP81814-DRD-ST DATE 5/18/2024 SERIAL #

FACE D

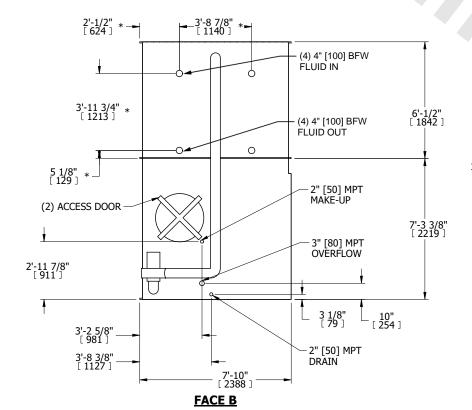
NOTES:

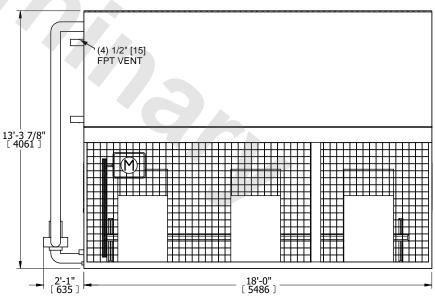
- 1. (M)- FAN MOTOR LOCATION
- 2. HÉAVIEST SECTION IS COIL SECTION
- 3. MPT DENOTES MALE PIPE THREAD FPT DENOTES FEMALE PIPE THREAD BFW DENOTES BEVELED FOR WELDING **GVD DENOTES GROOVED** FLG DENOTES FLANGE PE DENOTES PLAIN END
- 4. +UNIT WEIGHT DOES NOT INCLUDE ACCESSORIES (SEE ACCESSORY DRAWINGS) 5. 3/4" [19mm] DIA. MOUNTING HOLES. REFER TO
- RECOMMENDED STEEL SUPPORT DRAWING
- 6. DIMENSIONS LISTED AS FOLLOWS: ENGLISH FT IN [METRIC] [mm]
- 7. * APPROXIMATE DIMENSIONS DO NOT USE FOR PRE-FABRICATION OF CONNECTING PIPING
- 8. MAKE-UP WATER PRESSURE 20 psi [137 kPa] MIN, 50 psi [344 kPa] MAX

FACE C



FACE A





FACE A

SHIPPING 23000 lbs+ [10435] kg+ WEIGHT

OPERATING WEIGHT

33730 lbs+ [15300] kg+

HEAVIEST SECTION WEIGHT

17390 lbs+ [7890] kg+

NO. OF SHIPPING SECTIONS

DRAWN BY: