UNIT	T COOLING TOWER	
MODEL #	AT 110-2l12	SCALE NTS

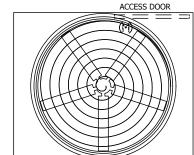
EVAPCO, INC. Evapeo

DWG. # T3TM1224-DRD-ST REV. SERIAL # DATE 5/5/2024

NOTES:

- 1. (M)- FAN MOTOR LOCATION
- 2. HÉAVIEST SECTION IS UPPER SECTION
- 3. MPT DENOTES MALE PIPE THREAD FPT DENOTES FEMALE PIPE THREAD BFW DENOTES BEVELED FOR WELDING GVD DENOTES GROOVED FLG DENOTES FLANGE
- 4. +UNIT WEIGHT DOES NOT INCLUDE ACCESSORIES (SEE ACCESSORY DRAWINGS)
- 5. MAKE-UP WATER PRESSURE 20 psi MIN [137 kPa], 50 psi MAX [344 kPa]
- 6. 3/4" [19MM] DIA. MOUNTING HOLES. REFER TO RECOMENDED STEEL SUPPORT DRAWING.
- 7. DIMENSIONS LISTED AS FOLLOWS: ENGLISH FT-IN [METRIC] [mm]

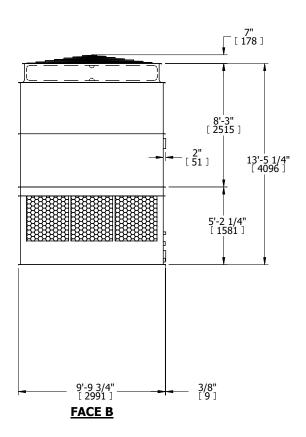


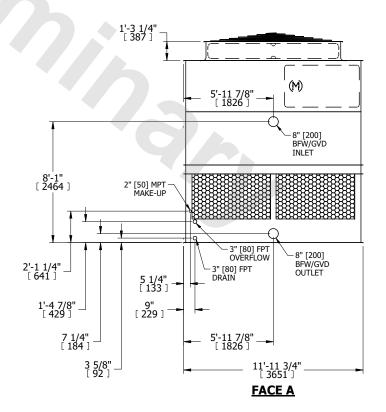


FACE D

FACE B
PLAN VIEW

FACE A





 SHIPPING WEIGHT
 6620 lbs+ [3005] kg+
 OPERATING WEIGHT
 11580 lbs+ [5255] kg+
 HEAVIEST SECTION WEIGHT
 4200 lbs+ [1910] kg+
 NO. OF SHIPPING SECTIONS

DRAWN BY: